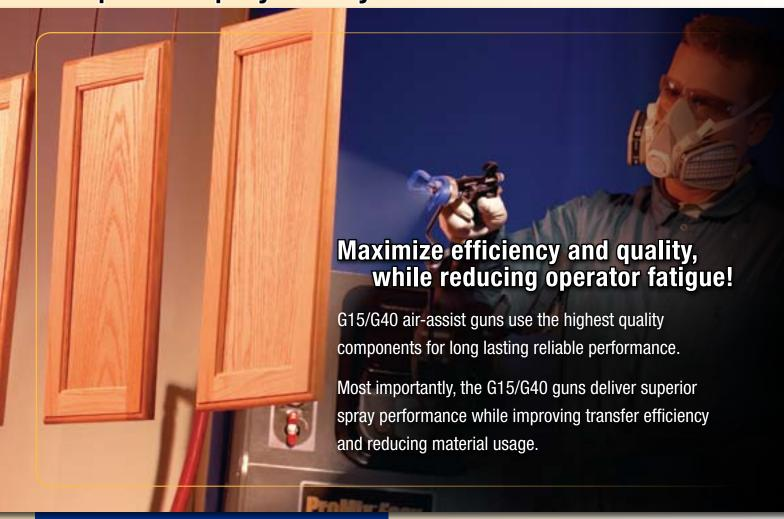


G15/G40

Manual Air-Assist spray guns designed for exceptional spray quality and ease of use.



Exceptional Spray Quality



G15/G40 guns have been UPGRADED!

- AAF tip line is designed for soft spray and improved transfer efficiency
- Longer-lasting needle packing even with abrasive materials
- More robust aircap retaining ring threads
- All tips have a ring to retain the tip in the aircap
- Easier removal of the integrated gun fluid filter no threads or tools needed
- G15 aircap indexing offers increased durability

Different Applications Need Different Guns



G15 – 1500 psi models designed for the wood industry and other low and medium pressure applications



G40 – 4000 psi models designed for high pressure industrial applications



G40 RAC – A 4000 psi model designed with a Reverse-A-Clean tip for high pressure applications

G15/G40 Air-Assist Guns

Spray Quality

Achieve a Superior Finish

- Enhanced tip design creates uniform atomization for a superior finish quality
- Unique aircap enables soft spray
- Lower fluid and air pressure design allows for increased transfer effciency
- Adjustable fan pattern means less overspray, less material waste, less VOC's, and improved productivity

Ergonomics

Maximize Productivity

- Overall weight and gun balance is better than other spray guns in its category
- Trigger pull force is ultra-light reducing operator fatigue and muscle stress
- Handle design fits any size hand for increased operator comfort

Cost of Ownership

Save Time and Money

- Ease of assembly and disassembly reduces repair time
- Designed to minimize wear of replacement parts
- Fewer parts means an overall lower cost of repair

Merkur Air-Assist Packages

High Performance Finishing!

Quality pumps enhance any finishing system. Paired with G15/G40 air-assist spray guns, the Merkur fine finish packages are designed to improve productivity, reduce costs, lower emissions and provide consistent, high quality finishes for all of your demanding applications.

High Quality Finish

Low pulsation output and smooth pump changeover deliver a consistent spray pattern.

Easy-to-use

Easy-to-flush design allows for fast color changes and reduced solvent usage.

Rugged Construction

300 Series stainless steel pump construction provides long-lasting durability.



Designed with the User in Mind

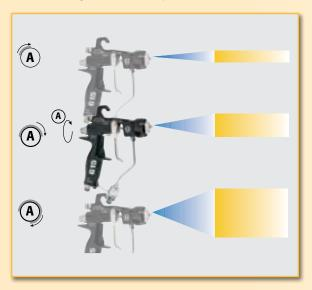
Quick, Accurate Positioning!

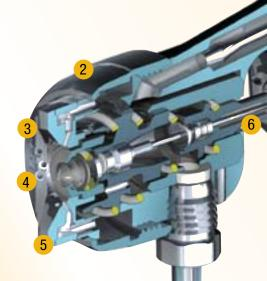
The G15 indexing aircap provides fast and accurate positioning in either the vertical or horizontal position.



Reduce Overspray and Increase Productivity!

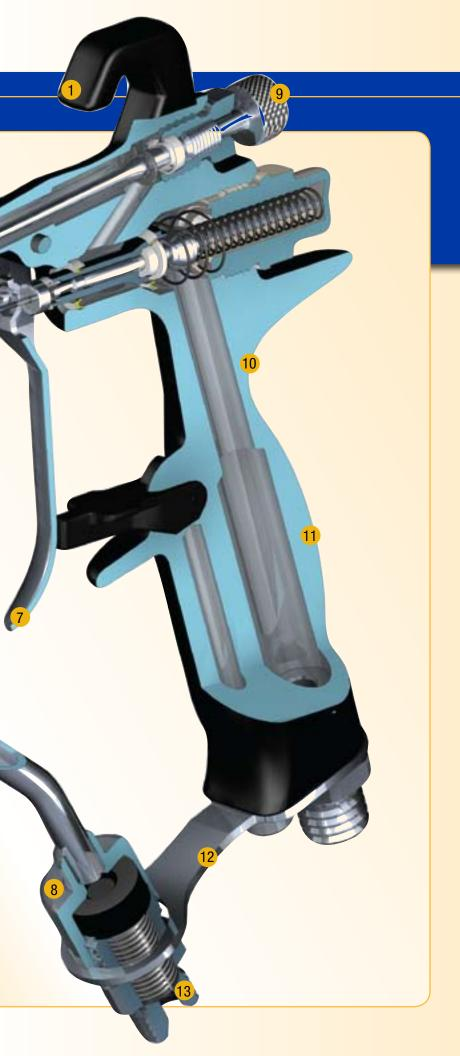
3/4 turn fan pattern adjustment allows the operator to change the spray width according to the size of parts.





G15/G40 Air-Assist Gun

- 1. High strength hook
- 2. Aircap retain feature
- 3. Indexing aircap (G15 only)
- 4. Optimal spray pattern tips
- 5. Soft spray aircap
- 6. Quick change needle/seat assembly
- 7. Ultra-light trigger pull
- 8. Integrated in-line filter
- 9. 3/4 turn fan pattern adjustment
- 10. Lightweight design (450 g)
- 11. Ergonomic handle
- 12. Optimal hose connect angles
- 13. Optional low profile fluid swivel



Increase Spray Performance!

Enhanced tip design provides uniform atomization and improved finish quality.



Three air-assist tip lines to meet the needs of different applications

AAF Tips - Fine finish tips with a pre-orfice for soft spray and increased transfer efficiency

AAM Tips - Fine finish tips for a high quality finish at low and medium pressures

GG4 Tips - High wear tips for industrial finishes at high pressures



All tips have a ring to retain the tip in the aircap.

Ordering Information

Air-Assist Gun Models

- G15 carbide model is recommended for low to medium viscosity materials
- G15 acetal seat model is recommended for acid-catalyzed materials
- G40 models are recommended for high viscosity materials above 1500 psi

24C853 G15 Air-Assist Carbide Gun

Medium pressure gun includes carbide seat/ball, indexing aircap and choice of AAM or AAF

spray tip from chart, which is specified when order is placed.

24C854 G15 Air-Assist Gur

 $\label{lem:medium pressure gun includes a plastic seat, indexing aircap and choice of AAM or AAF spray$

tip from chart, which is specified when order is placed.

24C855 G40 Air-Assist Gun

 $\label{eq:high-pressure} \mbox{High pressure gun includes a carbide seat, tip guard aircap and choice of AAM, AAF or GG4$

spray tip from chart, which is specified when order is placed.

24C856 G40 Air-Assist Hi-Flow Gun

High pressure gun with no restrictions to avoid pressure drop with heavy viscosity materials.

Includes a carbide seat, tip guard and a choice of AAM, AAF or GG4 spray tip.

24C857 G40 Air-Assist Reverse-A-Clean (RAC) Spray Gun

High pressure gun with a RAC spray tip to reduce downtime caused by frequent tip clogging.

Includes a carbide seat, tip guard, and a choice of LTX spray tip.



Accessories

224453 100 Mesh Fluid Filter Kit

100 mesh (.005 gap spacing) replacement fluid filters. Quantity of 5.

238563 60 Mesh Fluid Filter Kit

60 mesh (.009 gap spacing) replacement fluid filters for coarser particle filtering to replace standard 100 mesh filters. Quantity of 3.

241804 Tip Filter Kit

Replacement filters for spray tip orifice sizes 0.007, 0.009, and 0.011. Quantity of 10.

189018 Fluid Swivel Connector

7500 psi (51.6 MPa, 516 bar) maximum working pressure. Connector to ease movement of the gun and fluid hose.

238694 High Pressure Fluid Ball Valve

5000 psi (35 MPa, 350 bar) maximum working pressure. 3/8 npt(mbe). SST wetted parts, PEEK seats, PTFE seals. Compatible with acid-catalyzed materials. Can be used as fluid drain valve.

241812 Fluid Hose

3500 psi (24 MPa, 242 bar) maximum working pressure. 1/4-18 npsm(fbe), 3/16 in (5 mm) ID, 25 ft (7.62 m) long, nylon tubing with polyurethane cover.

249473 Air Fitting and Tubing Kit

Alternative-style connector for air inlet and hose. 3/8 in to 1/4 Push-To-Lock fitting, 25 ft (7.62 m) long, nylon tubing. Optional quick disconnect available.

241811 Air Hose

100 psi (0.7 MPa, 7 bar) maximum working pressure. 1/4-18 npsm(fbe), 1/4 in (6 mm) ID, 25 ft (7.62 m) long polyurethane tubing.

15G093 G15 Gun Flush Box Insert

Insert for use with Gun Flush Box 244105 and G15 Spray Guns.

15G346 G40 Gun Flush Box Insert

Insert for use with Gun Flush Box 244105 and G40 Spray Guns.

249140 HVLP Verification Kit

Use to check air cap air pressure at various air supply air pressures. Do not use for actual spraying.

249598 Unclogging Needle Kit

Kit includes picks for unclogging gun tip.

101892 Gun Brush

Use to clean the gun.

15C161 Ultimate Gun Cleaning Kit

Kit includes brushes and tools for gun maintenance.

24C356 JIC Fluid Fitting

Replaces standard npsm fluid fitting.

289499 Fine Adjust Fan Pattern Knob

Replacement flan valve assemble for fine adjustment accuracy.

Technical Specifications

Maximum Working Fluid Pressure	Model G15: 1500 psi (10 MPa, 105 bar)
	Model G40: 4000 psi (28 MPa, 280 bar)
Maximum Working Air Pressure	100 psi (0.7 MPa, 7 bar)
Maximum Working Fluid Temperature.	110° F (43° C)
Fluid Inlet	1/4-18 npsm*
Air Inlet	4-18 npsm (R1/4-19) compound male thread**
Gun Weight	16 oz (450 grams)

Sound Pressure at	20 psi (140) kPa. 1.4 b	oar)		66.9 dB(A)
			•		Forged Aluminum
Fluid Filter					100 mesh
Trigger Pull					3.9 lb
Wetted Parts		Stainles	s Steel,	Carbide, Ultra H	igh Molecular Weight
				Polyethylene	e, Acetal, PTFE, nylon
Instruction Manual					240140

^{*}Optional swivel fitting available **Optional quick-disconnect available

Spray Tip Selection Chart

AAM and GG4 Air-Assist Spray Tip Selection Chart

AAM Tips: Fine Finish Tips recommended for high finish quality applications at low and medium pressures.

GG4 Tips: High Wear Industrial Tips recommended for high pressure applications.

Do not use tips in the gray shaded area of the chart with Model G15 guns (24C853 or 24C854).

All tips in the Spray Tip Selection Chart can be used with Model G40 guns. Use tips in the gray shaded area of the chart with Model G40 guns only.

Order desired tip (part no. AAMxxx or GG4xxx) from matrix below. xxx = 3 digit number below Maximum Pattern Width. (Example: AAM409)

	*Fluid Output,	*Fluid Output, fl oz/min (Ipm)		Maximum Pattern Width at 12 in (300 mm)								
Orifice Size in (mm)	at 600 psi (4.1 MPa, 41 bar)	at 1000 psi (7.0 MPa, 70 bar)	2 to 4 (100)	4 to 6 (150)	6 to 8 (200)	8 to 10 (250)	10 to 12 (300)	12 to 14 (350)	14 to 16 (400)	16 to 18 (450)	18 to 20 (500)	
† 0.007 (0.178)	4.0 (0.1)	5.2 (0.15)	♦ 107	207	307							ter
† 0.009 (0.229)	7.0 (0.2)	9.1 (0.27)	109	209	309	409	509					150 mesh tip filter
† 0.011 (0.279)	10.0 (0.3)	13.0 (0.4)	111	211	311	411	511	611				0 mes
0.013 (0.330)	13.0 (0.4)	16.9 (0.5)		213	313	413	513	613	713			~
0.015 (0.381)	17.0 (0.5)	22.0 (0.7)		215	315	415	515	615	715	815		include a
0.017 (0.432)	22.0 (0.7)	28.5 (0.85)		217	317	417	517	617	717	817	917	sizes
0.019 (0.483)	28.0 (0.8)	36.3 (1.09)		219	319	419	519	619	719	819	919	† These tip sizes i
0.021 (0.533)	35.0 (1.0)	45.4 (1.36)			321	421	521	621	721	821	921	+ Th
‡ 0.023 (0.584)	40.0 (1.2)	51.9 (1.56)				423	523	623	723		923	
‡ 0.025 (0.635)	50.0 (1.5)	64.8 (1.94)				425		625	725	825		Su Su
‡ 0.027 (0.686)	58.5 (1.7)	75.8 (2.27)					527	627		827		15 gu
‡ 0.029 (0.737)	68.0 (1.9)	88.2 (2.65)						629				Jopol (
‡ 0.031 (0.787)	78.0 (2.2)	101.1 (3.03)				431		631				with N
‡ 0.033 (0.838)	88.0 (2.5)	114.1 (3.42)						633		♦833		e tips
‡ 0.035 (0.889)	98.0 (2.8)	127.1 (3.81)				435						# Do not use these tips with Model G15 guns
‡ 0.037 (0.940)	108.0 (3.1)	140.0 (4.20)							737			not u
‡ 0.039 (0.991)	118.0 (3.4)	153.0 (4.59)					539	639		839		# Do

AAF Air-Assist Fine Finish Pre-Orifice Spray Tip Selection Chart

Fine Finish Tips recommended for *high finish quality* applications at *low and medium pressures*. AAF tips have a pre-orfice which assists in atomizing shear thinning materials, including waterbornes and lacquers.

Order desired tip (part no. AAFxxx) from matrix below.

	*Fluid Output,	Maximum Pattern Width at 12 in (305 mm)					
Orifice Size	at 600 psi	at 1000 psi	6 to 8	8 to 10	10 to 12	12 to 14	
in (mm)	(4.1 MPa, 41 bar)	(7.0 MPa, 70 bar)	(200)	(250)	(300)	(350)	
0.011 (0.279)	9.5 (0.28)	12.5 (0.37)	310	410	510	610	
0.013 (0.330)	12.0 (0.35)	16.0 (0.47)	312	412	512	612	
0.015 (0.381)	16.0 (0.47)	21.0 (0.62)		414	514	614	
0.017 (0.432)	20.0 (0.59)	26.5 (0.78)		416	516	616	



ABOUT GRACO

PROVEN QUALITY. LEADING TECHNOLOGY.

Founded in 1926, Graco is a world leader in fluid handling systems and components. Graco products move, measure, control, dispense and apply a wide range of fluids and viscous materials used in vehicle lubrication, commercial and industrial settings.

The company's success is based on its unwavering commitment to technical excellence, world-class manufacturing and unparalleled customer service. Working closely with qualified distributors, Graco offers systems, products and technology that set the quality standard in a wide range of fluid handling solutions. Graco provides equipment for spray finishing, protective coating, paint circulation, lubrication, and dispensing sealants and adhesives, along with power application equipment for the contractor industry. Graco's ongoing investment in fluid management and control will continue to provide innovative solutions to a diverse global market.

GRACO LOCATIONS

MAILING ADDRESS

P.O. Box 1441 Minneapolis, MN 55440-1441 Tel: 612-623-6000 Fax: 612-623-6777

AMERICAS

MINNESOTA

Worldwide Headquarters Graco Inc. 88-11th Avenue N.E. Minneapolis, MN 55413

EUROPE

BELGIUM

European Headquarters Graco N.V. Industrieterrein-Oude Bunders Slakweidestraat 31 3630 Maasmechelen, Belgium Tel· 32 89 770 700

Tel: 32 89 770 700 Fax: 32 89 770 777

ASIA PACIFIC

AUSTRALIA

Graco Australia Pty Ltd.
Suite 17, 2 Enterprise Drive
Bundoora, Victoria 3083
Australia
Tel: 61 3 9467 8558

Tel: 61 3 9467 8558 Fax: 61 3 9467 8559

CHINA

Graco Hong Kong Ltd.
Shanghai Representative Office
Room 118 1st Floor
No.2 Xin Yuan Building
No.509 Cao Bao Road
Shanghai, 200233
The People's Republic of China
Tel: 86 21 649 50088

Fax: 86 21 649 50077

INDIA

Graco Hong Kong Ltd. India Liaison Office Room 432, Augusta Point Regus Business Centre 53 Golf Course Road Gurgaon, Haryana India 122001 Tel: 91 124 435 4208

Fax: 91 124 435 4001

JAPAN

Graco K.K. 1-27-12 Hayabuchi Tsuzuki-ku Yokohama City, Japan 2240025 Tel: 81 45 593 7300 Fax: 81 45 593 7301

KOREA

Graco Korea Inc. Shinhan Bank Building 4th Floor #1599 Gwanyang-Dong, Dongan-Ku, Anyang-si, Korea 431-060 Tel: 82 31 476 9400 Fax: 82 31 476 9801

SALES/ DISTRIBUTION/ SERVICE

Call today for product information or to request a demonstration.

877-84GRACO (1-877-844-7226) or visit us at www.graco.com.

Graco Inc. is registered to I.S. EN ISO 9001

North America Customer Service 800-328-0211 Fax 877-340-6427